

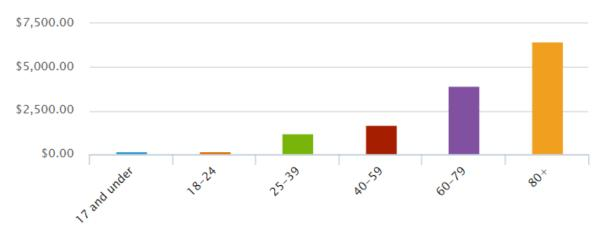
Annual Giving by the Numbers

In 2023

167 individuals and families gave their pledge toward the budget

\$519,178 was the combined total of all pledges

\$3,109 was the average pledge and \$1,500 was the median



Average Pledge by Age

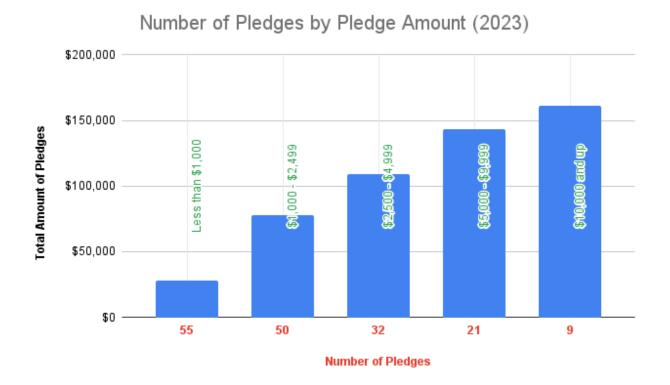
For answers to stewardship questions, please visit the <u>UUCD Stewardship page</u>





Did you know?

22 pledges gave 1/2 of the total pledged and 145 donated the other half



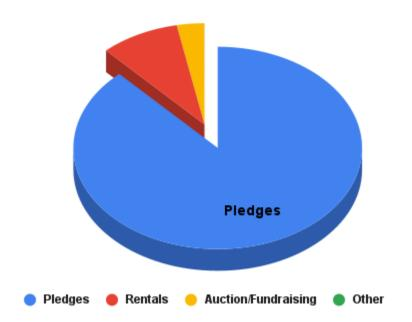
For answers to stewardship questions, please visit the <u>UUCD Stewardship page</u>





Where does our money come from?

2023-24 Budget Sources



Pledges	\$515,200	88%
Rentals	\$ 51,800	9%
Auction/Fundraising	\$ 18,000	3%

Our pledges make a difference!

For answers to stewardship questions, please visit the <u>UUCD Stewardship page</u>





In 2023 we came together to give. How generous is our community?

We shared the plate to the tune of \$12,595.42.

Cache Creek Conservatory	\$ 984
Empower Yolo	\$ 782
Tree Davis	\$1,075
Myanmar Children's Foundation	\$ 759
Yolo Basin Foundation	\$ 506
PAWS (Pet Adoption & Wellness Service)	\$ 711
Trevor Project	\$1,389
TROTR (Therapeutic Riding And Off-Track Reha	\$ 925 abilitation)
Culture C.OO.P.* *Caring, Optimistic, Open-Minded Peop	\$1,447 le
International Women's Convocation	\$1,167
Woodland Tree Foundation	\$1,372
Fourth & Hope	\$1,479

For answers to stewardship questions, please visit the <u>UUCD Stewardship page</u>

